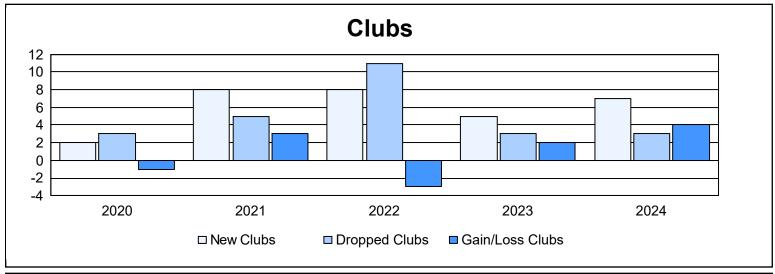
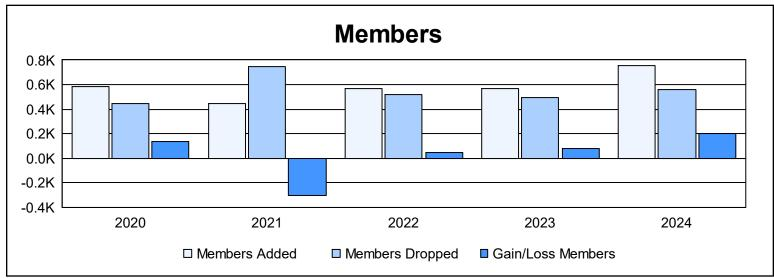
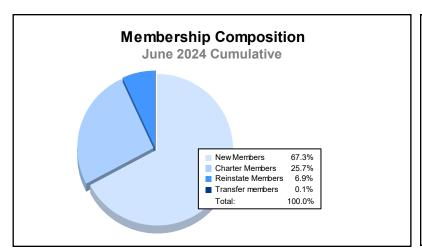
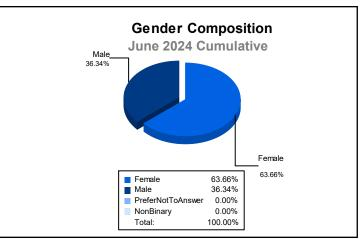
District 416 As of June 2024 Cumulative

Year	New Clubs	Dropped Clubs	Gain/ Loss Clubs	New Members	Charter Members	Reinstate Members	Transfer Members	Total Member Added	Total Members Dropped	Gain/ Loss Members
2019-2020	2	3	-1	406	138	34	2	580	442	138
2020-2021	8	5	3	245	191	3	4	443	749	-306
2021-2022	8	11	-3	353	185	30	1	569	521	48
2022-2023	5	3	2	425	108	34	1	568	491	77
2023-2024	7	3	4	510	195	52	1	758	559	199
Average	6	5	1	388	163	31	2	584	552	31









MBR0065 Page 2 of 2 8/14/2024 5:23:35PM